# DIGITAL ARCHITECTURE, DESIGN, & ENGINEERING ASSETS

11.16.2017 LIBRARY OF CONGRESS ARCHITECT OF THE CAPITOL NATIONAL GALLERY OF ART

DENNIS SHELDEN, AIA PHD DIRECTOR, DIGITAL BUILDING LABORATORY ASSOCIATE PROFESSOR, GEORGIA TECH

CREATING THE NEXT<sup>®</sup>

#### BACKGROUND

### Georgia Digital Building Tech Laboratory

#### Academic

#### ΜΙΤ

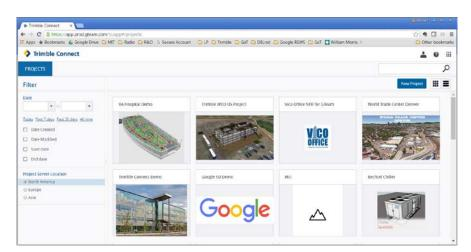
- BS Architectural Design '88
- MS Civil & Environmental Eng.
- PhD in Design Computation

Assoc Professor of Practice 2005–2015

UCLA, SCIARC, UCB,...

#### **Georgia Tech**

Director, Digital Building Lab Apr. 2016




### **Professional** Technology Director for Frank Gehry, 1997

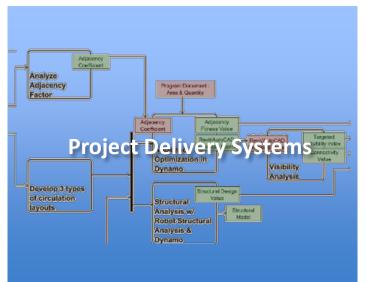


### CTO Gehry Technologies 2002-2014



#### RESEARCH AREAS









CREATING THE NEXT®



### **Design Data Systems**

"Facebook for models"

Courtsweb

### **Design Language**

Shape Grammars

**Generative Reconstructions** 

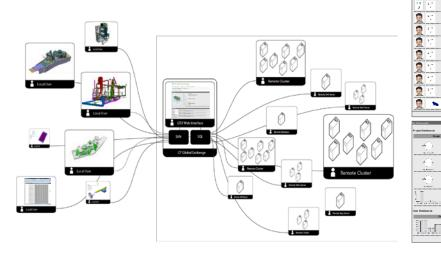
# **ORIGINS**

Field developed on FLV Project 2008 (A. Witt)

200 users, 80 modelers, 10 organizations

10,000+ files, hundreds versioned daily

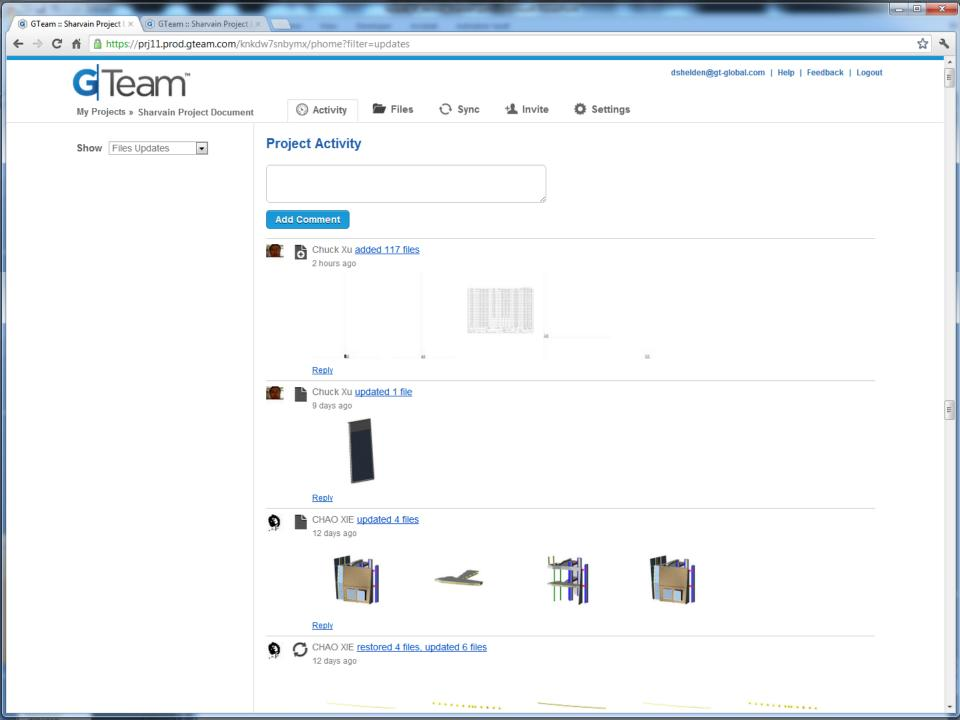
Intensive cloud processing

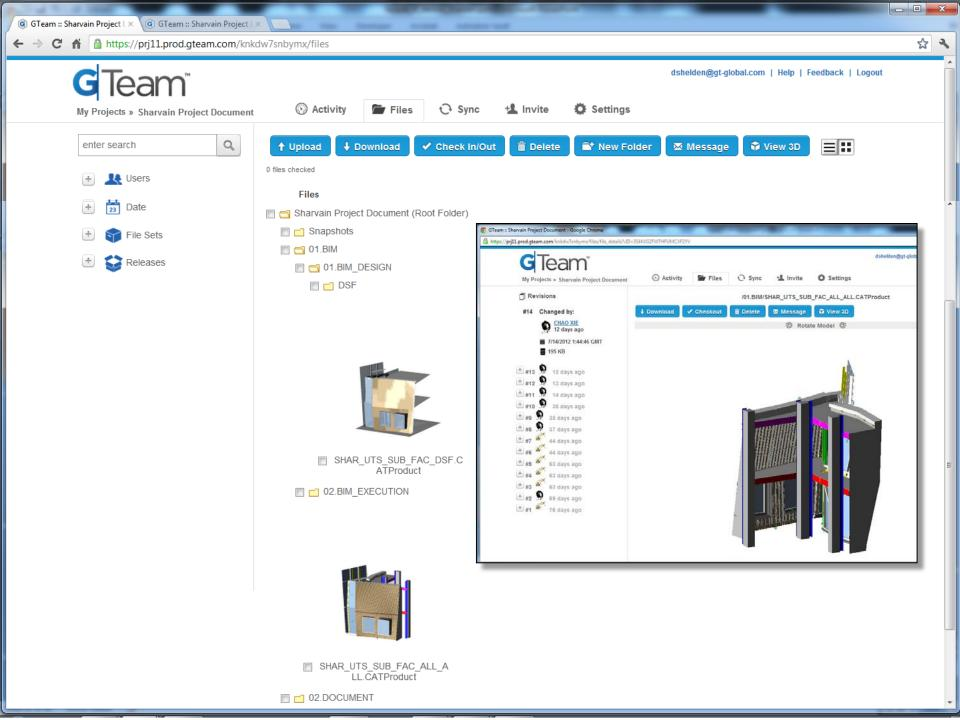




#### OGT Global Exchange **OGT** Global Exchange Home | My Projects - 7 | My Actions - 1 | My Contacts | Admin You are logged in as : awitigg gt-global.com Location : France Logon Projects >> My Projects >> GT\_DP\_Doc >> Folder: O Line Doc Samples/Step 017b - Complete Story with Drawing Generation >> File: MAR\_DR/N.CATProduct O Line Doc Samples/Step 017b - Complete Story with Drawing Generation/MAR\_DRWICATProduct 118.05 K 0.4 olutio 214 Locked B Lock Created Or Last Changed Author gtdlide Last Changed Date 2009-03-17 19:22:27 G M T File History | Export File | Create Action | Watch | Add to Opt | Set Detailt3D Preview Select an object or a command Click on the preview and hit F11 to view in thil screen Converted to 3dom | At 2009-08-16 16:06:38 G MT. Force update of this preview How to use the 3D viewer | Down load the 3D viewerplugh 3 0 # 🖄 🛛 Past Comment **x** 🗈 🖻 P 2003-03-08 14:19:51 G MT Astrew Witt: Please modify XYZ **x** 2 0 Create Markups

Aland Drivy Indexingtes | CDX Pendianh O 2001 Drivy Indexingtes Inc. Al Fights Forumed. AbortGeiry Technologies | GTX Feedback © 2009 Geiry Technologies Inc. All Rights Reserved





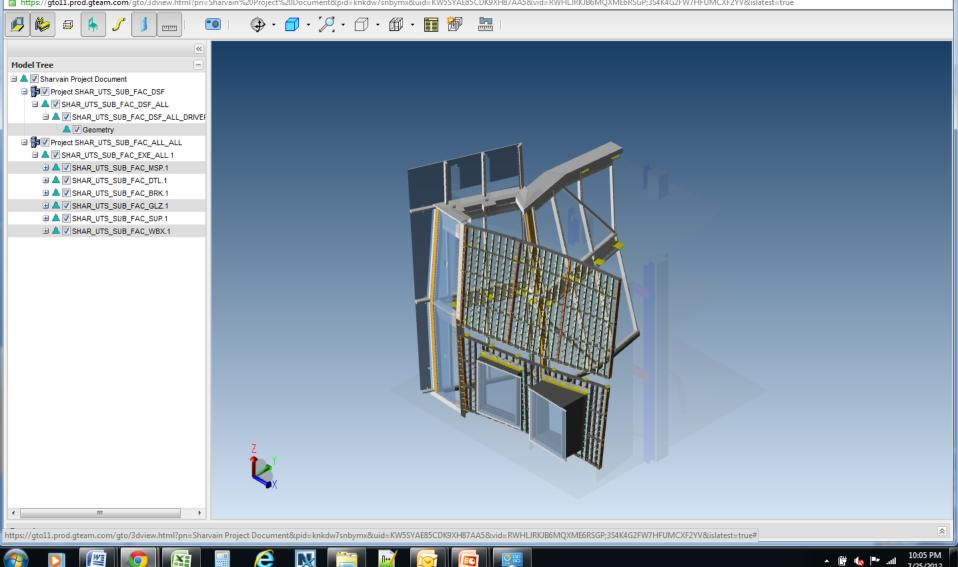


🔒 https://gto11.prod.gteam.com/gto/3dview.html?pn=Sharvain%20Project%20Document&pid=knkdw7snbymx&uid=KW5SYAE85CDK9XH87AA5&vid=RWHLIRKJB6MQXME6RSGP;3S4K4G2FW7HFUMCXF2YV&islatest=true

Scott & Money, Sublinguith - Manual Press

- - X

7/25/2012



🔒 https://gto11.prod.gteam.com/gto/3dview.html?pn=Sharvain%20Project%20Document&pid=knkdw7snbymx&uid=KW5SYAE85CDK9XH87AA5&vid=RWHLJRKJB6MQXME6RSGP;3S4K4G2FW7HFUMCXF2YV&islatest=true

-

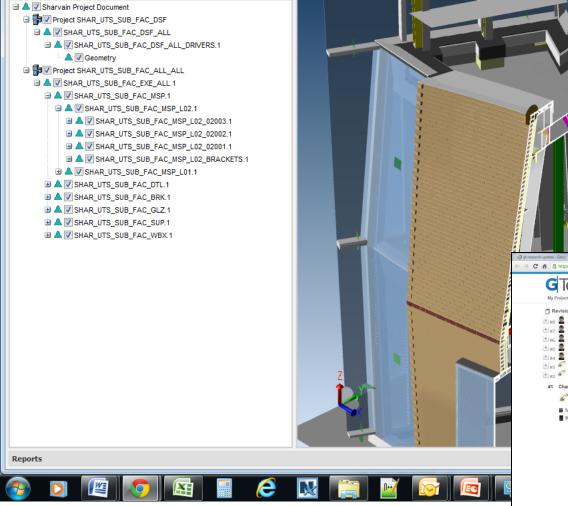
🍅 🗉 🔺 🍠 🚺 🔤 । 💿 ၊ 🗇 • 🗇 • 🎾 • 🗇 • 🛱 • 📰 🖉 📟 | 🗇 🕮

~

E Chan - Barris Proper

#### Model Tree

P







### Courtsweb

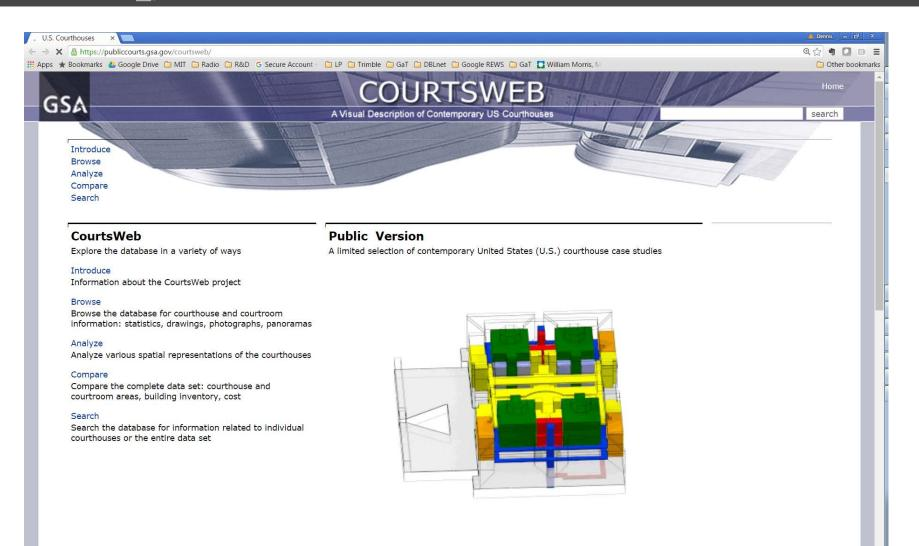
#### https://publiccourts.gsa.gov/

PI: Athanassios Economou Agency: GSA

CourtsWeb is an online information database designed to document new courthouses and to serve as a significant resource for new courthouse design. It provides an information-rich resource for General Services Administration (GSA), the Judiciary, and the contracted architects and engineers, who design new courthouses.

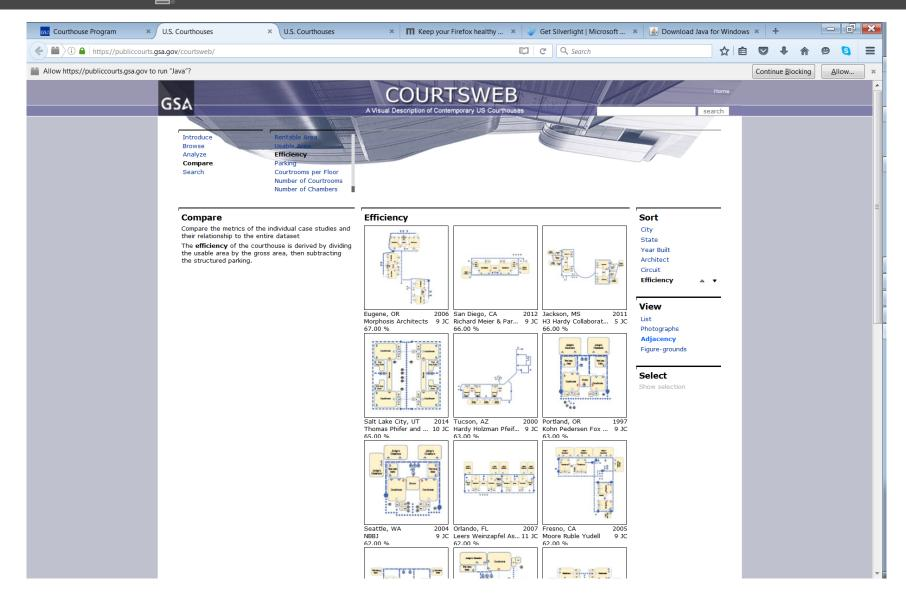
The web-based application supports multiple ways of retrieving, comparing, and ranking diverse types of media including

- three-dimensional interactive models,
- figure-ground diagrams,
- adjacency diagrams,
- 360 degree panoramic images, photos,
- drawings, numbers and text, and

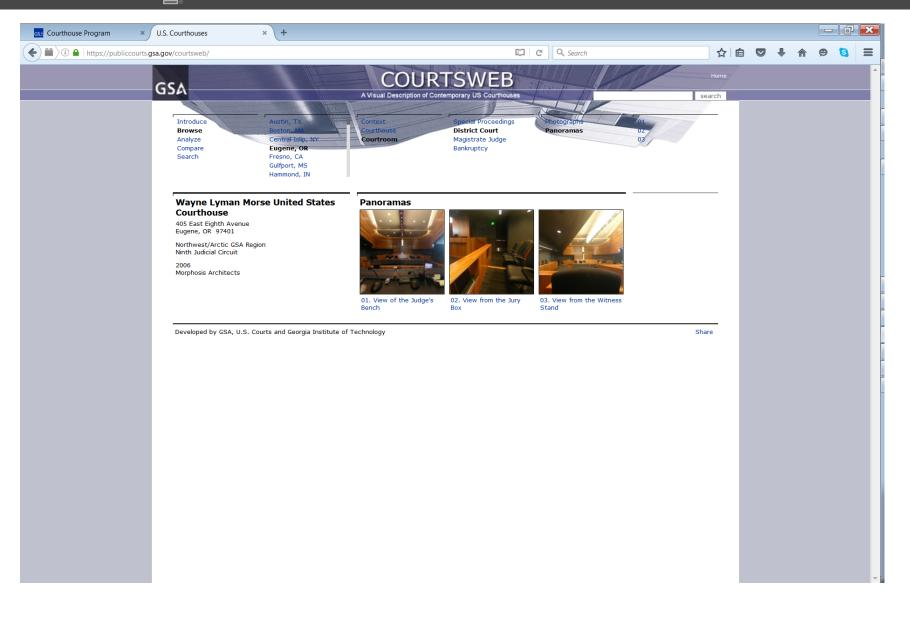


Hammond United States Courthouse > 3D Diagrams

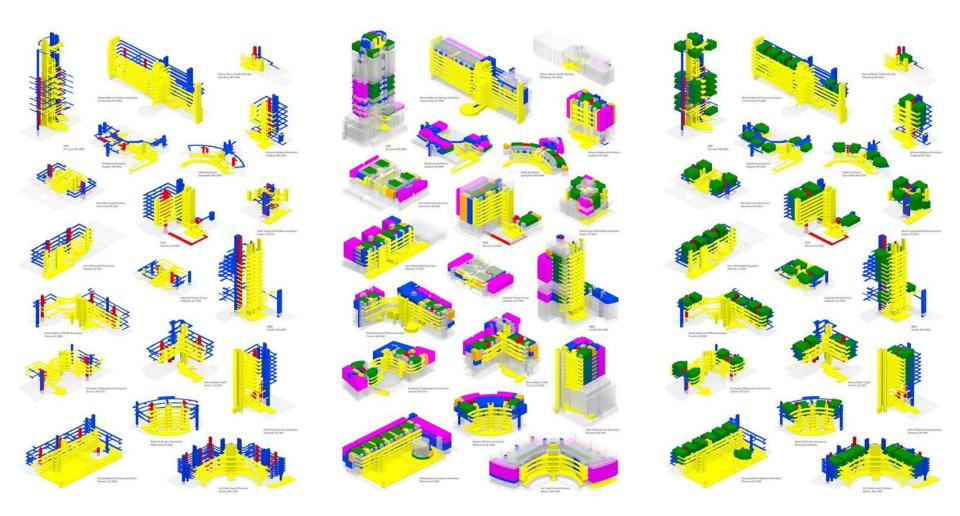
#### SEPS INTEGRATION




#### SEPS INTEGRATION

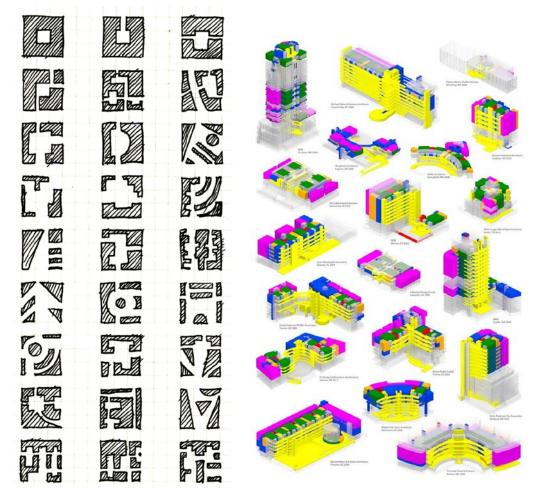




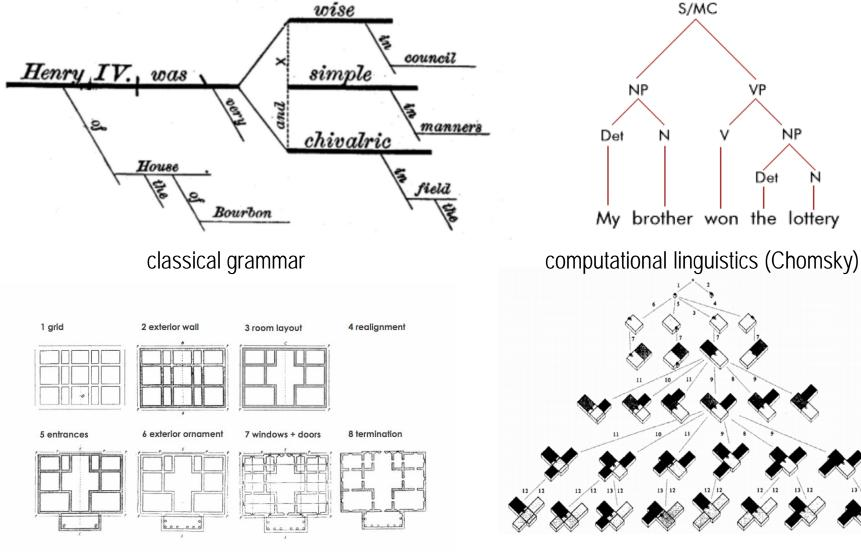


### **Encoding languages of design**





# DESIGN AS A GEOMETRIC, MULTI-DIMENSIONAL LANGUAGE

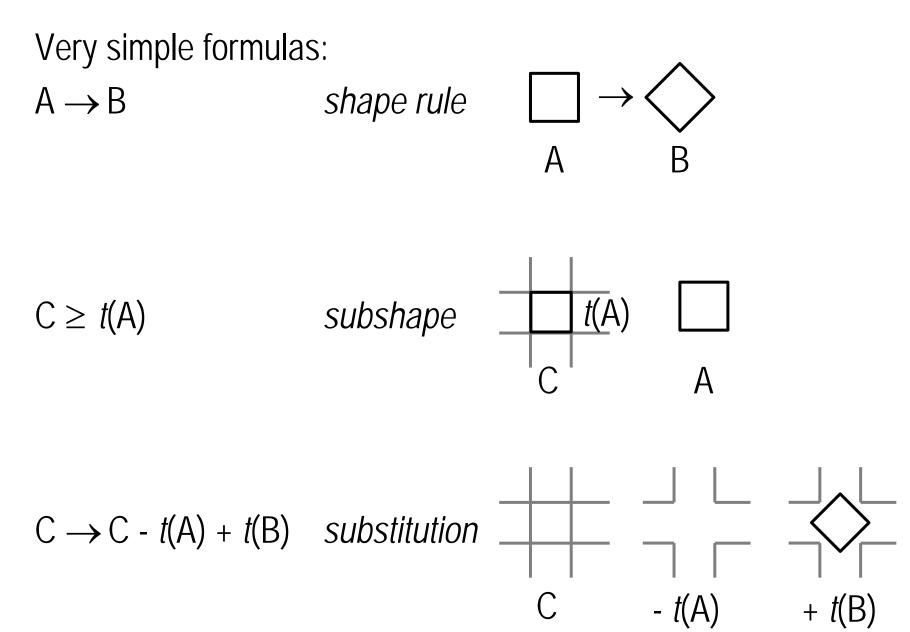


Palladian villa grammar

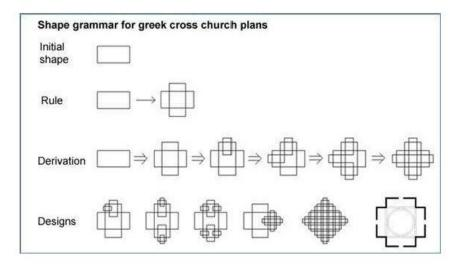
Wright prairie house grammar

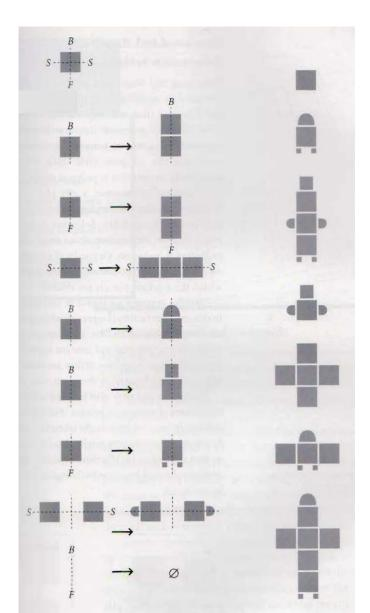
Shape Grammars (Stiny)

# SHAPE GRAMMARS



# EXAMPLES






The Everett McKinley Dirksen United States Courthouse in Chicago is one of the most significant buildings built by Mies van der Rohe in United States. Significantly the Dirksen Courthouse is the only courthouse that Mies ever designed; in this sense, it provides the sole window towards the architect's language, expression and vision of the relationship between architecture and law. The work here presents a three-dimensional generative description of Mies's courthouse design language in the form of a shape grammar and discusses its significance for the study of the courthouse building type at large.



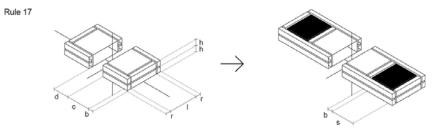
A set of three photographs of the Dirksen Courthouse. Photographs by Hedrich-Blessing Photographers, Chicago History Museum: a) a perspectival view from West Adams Street, b) an exterior view of the south-east corner from West Jackson Boulevard, and c) an interior view of the public lobby.

1-01	1-02	1-03	1-04
1-05	1-06	1-07	1-08
1-09	2-01	3-01	3-02
4-01	4-02	4-03	4-04
4-05	4-06	4-07	4-08
	<b>HINIF</b>		
4-09	4-10	4-11	4-12
		LINE LEI	(BETTEL)
4-13	4-14	4-15	4-16
5-01	5-02	5-03	5-04
5-05	5-06	5-07	5-08
6-01	7-01	_	



The complete set of 38 original sketches of the identified courtroom plate design variations by the office of Mies. Archived at the Museum of Modern Art New York.

The complete set of 38 two-dimensional diagrammatic representations of the identified courtroom plate design variations.



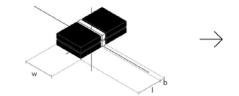
 $b \in \{2n, 3n, 4n\}; c \in \{8n, 9n, 10n, 12n, 14n, 18n\}; 2n \leq d \leq 60n; h = f, l \in \{2m, 3m\}; r = 2n; s \in \{2n, 4n, 5n, 6n, 8n, 9n, 10n, 12n, 14n\}$ 


Rule 29



k ∈ {6*n*,12*n*,18*n*,...,66*n*}; o ∈ {3*n*,4*n*}; r ∈ {2*n*,3*n*}; 7*m* ≤ w<sub>1</sub> ≤ 13*m*; w<sub>2</sub> = (w<sub>1</sub> - k)/2





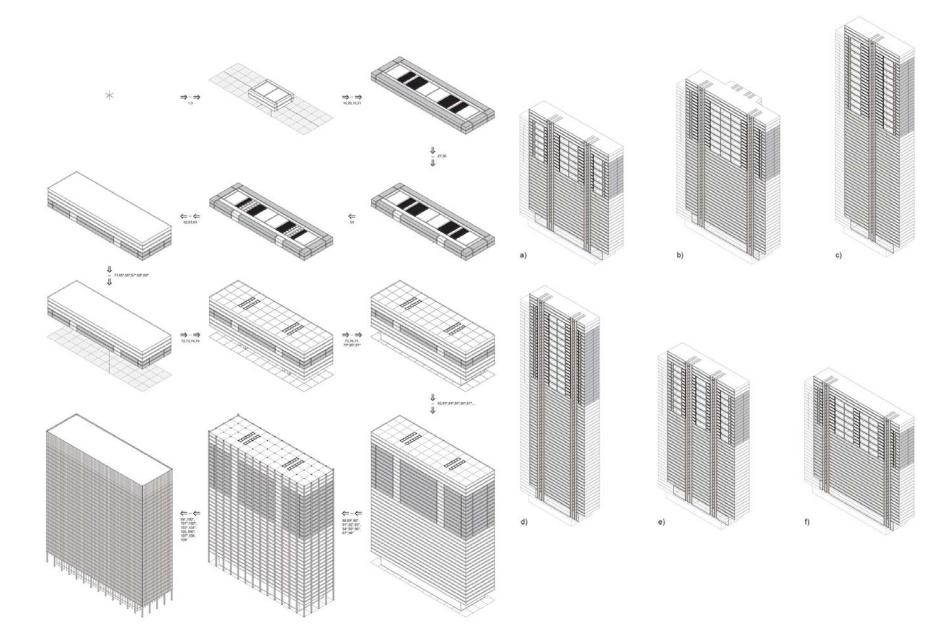


 $b = 2n; 2n \le l \le 9n; v = 2n; w \in \{8n, 10n, 12n\}$ 



b ∈ {2*n*,3*n*,4*n*}; h = *f*, l ∈ {2*m*,3*m*}; p = *t*/2

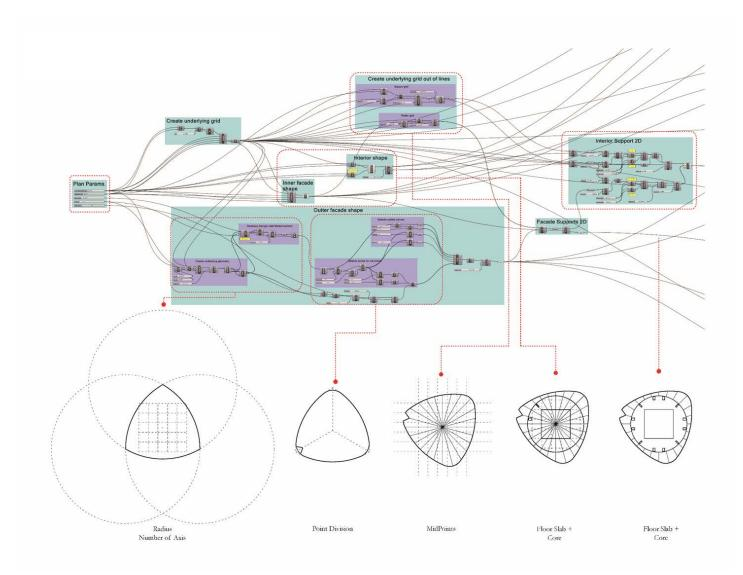
A sample set of four three-dimensional shape rules and their parametric definitions.




A derivation of the schematic three-dimensional model of the Dirksen Courthouse.

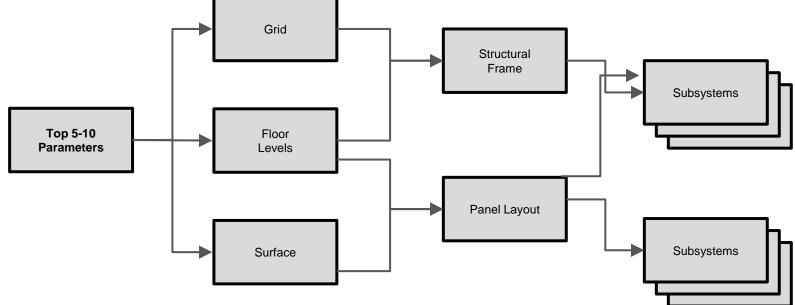
Six sectional models of Miesian courthouse designs all satisfying the requirement of having 24 courtrooms and the appropriate volume of public, administrative and support space

# PARAMETRIC ENCODINGS




# THE CANONICAL ORGANIZATION





# **BUILDING TYPOLOGIES**



#### PRECEDENT | BEIJING NATIONAL STADIUM





Project: Olympic Green in Chaoyang District Location: Beijing, China Architect: Jacques Herzog & Pierre de Meuron Year: September 2007



Site PLan

Inspired by the outward appearance of the bird's nest, the Beijing National Stadium was designed to incorporate Chinese art and culture. It consists of two independent structures that are situated 50 feet apart: a red concrete seating bowl and the outer steel frame. The stadium is considered the world's largest enclosed space with a gross volume of three million cubic meters and is also the world's largest steel structure with 26 kilometers of unwrapped steel. It extends 333 meters from north to south and 294 meters from east to west, with a height of 69.2 meters (226 feet, equivalent to 20 stories); each half of the stadium is nearly symmetrical. The complex geometry of the facade is based on a main structure of 24 pillars, with interwoven grid-like structures to produce a dramatic visual effect.

The innovative structure of the Beijing National Stadium was designed for the 2008 Summer Olympics with a capacity of 91,000 people. It staged the opening and closing ceremonies, athletic events, and football final. The stadium also hosted the 2008 Summer Paralympics and continues to host other sporting events as well as concerts. In 2022 the stadium will be used for the Summer and Winter Olympics and Paralympics. EFTA was inserted between the several beams of steel to enable the passage of light, one of the concepts of the Bird's Nest. Located in an earthquake zone, it was constructed to withstand the earth's movement structure to handle considerable seismic activity. The main criteria for the stadium included a stadium capacity of approximately 100,000 people, a multi-functional design, to efficiently incorporate a range of uses in the future, and an emphasis on green building and advanced technology.

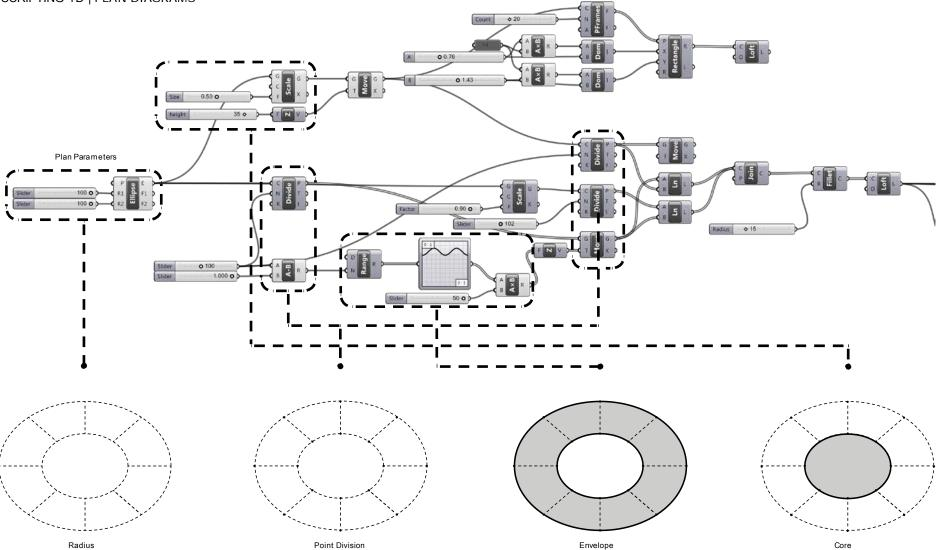


North-South Section



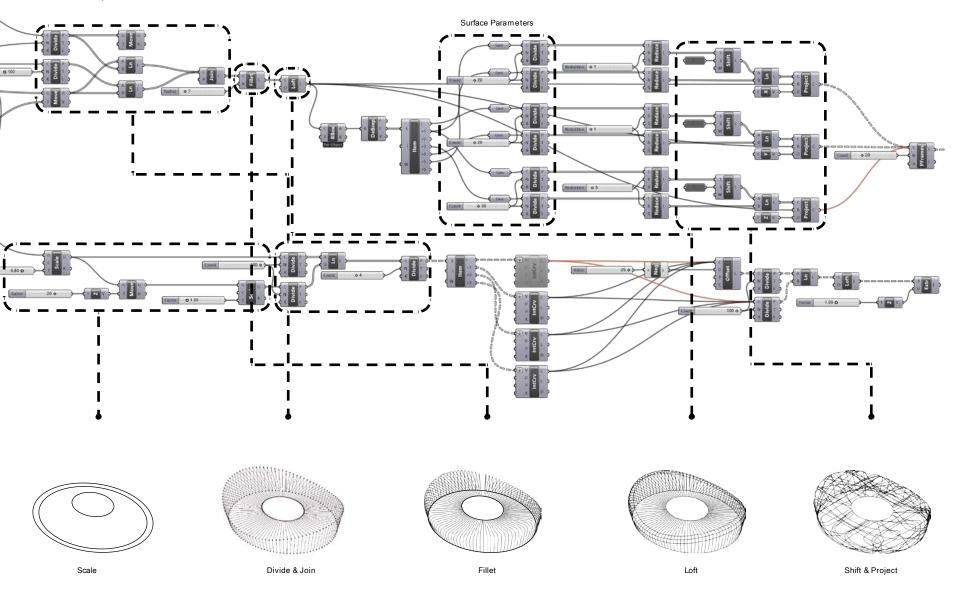
East-West Section

#### SCRIPTING 1D | PLAN DIAGRAMS




Radius

#### SCRIPTING 2D | SURFACE DIAGRAMS





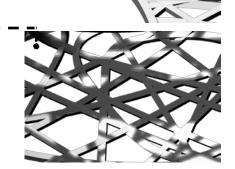


Steel Roof 330m x 220m 45,000 tons

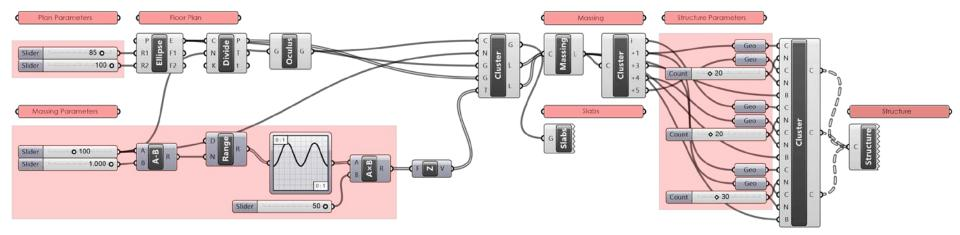
EFTE Panels 40,000 square metres of Ethylene Tratrafluoroethylene

> Steel Frame Welded steel skeleton

Outer Surface 13 degree incline to the verticle



#### SYSTEM DIAGRAMS




#### VARIATION MATRIX 3D | MASSING



Surface



Structure



Floor Slabs

